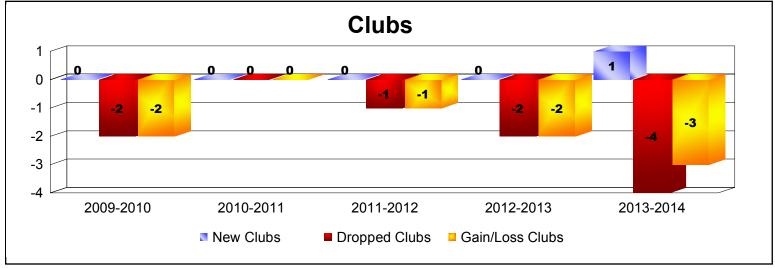
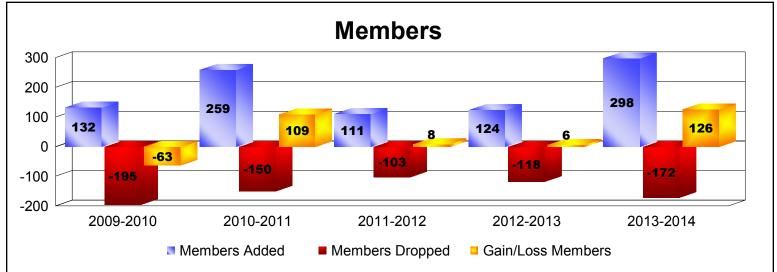
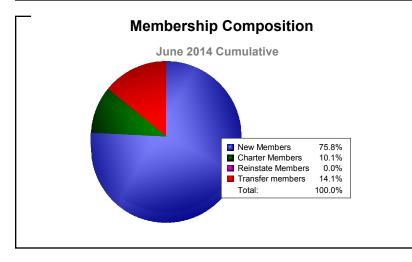
District 332 C

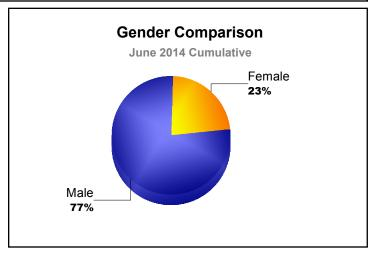
As of June 2014 Cumulative

Year	New Clubs	Dropped Clubs	Gain/ Loss Clubs	New Members	Charter Members	Reinstate Members	Transfer Members	Total Member Added	Total Members Dropped	Gain/ Loss Members
2009-2010	0	-2	-2	124	0	1	7	132	-195	-63
2010-2011	0	0	0	253	0	3	3	259	-150	109
2011-2012	0	-1	-1	105	0	4	2	111	-103	8
2012-2013	0	-2	-2	109	0	4	11	124	-118	6
2013-2014	1	-4	-3	226	30	0	42	298	-172	126
Average	0	-2	-2	163	6	2	13	185	-148	37









MBR0065 Page 1 of 1 9/2/2014 12:30:39PM